

FOODSHARE OVERVIEW

Florence County

Florence County SNAPshot

HungerTaskForce.org





FoodShare Recipients

448

People November 2019 10.3%

of the county population

Average Monthly Benefit Amount per Person: 2018

\$88.66

\$107.03 in Wisconsin \$125.25 for U.S. SNAP**

Average Monthly Benefits Distributed throughout Florence County, 2018

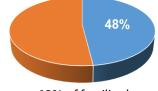
\$44,240

What is FoodShare?

- ► FoodShare is the name of the Supplemental Nutritional Assistance Program (SNAP) in Wisconsin.
- This federally funded program enables hundreds of thousands of low-income adults, children, and seniors throughout the state with funds to purchase groceries.
- ► FoodShare is the state's leading anti-hunger program.

Who Uses FoodShare in Wisconsin?*





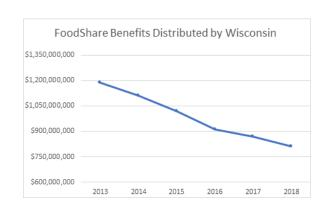


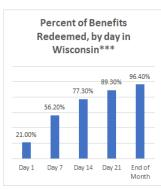
42% of recipients are children.

48% of families have at least one member who is elderly, blind or has disabilities.

40% of adult recipients are employed.

FoodShare Benefits Distributed and Redeemed in Wisconsin





- * From Wisconsin Department of Health Services. November 2019. FoodShare Program at a Glance.
- $^{\star\star}~$ Based on the average benefit amount per person in Fiscal Year 2018.
- *** Cumulative percentages reported. Source: Department of Agriculture report, "Benefit Redemption Patterns in the Supplemental Nutrition Assistance Program". April 2011.



FOODSHARE OVERVIEW

Florence County

Median Individual Earnings

\$28,198

62nd out of 72 counties



Unemployment

5.2%

57.6% above the U.S. rate of 3.3%

Latest data available from November 2019.

Economic Impact





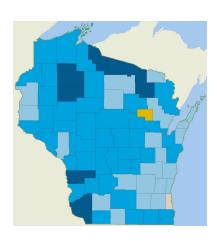
For every \$1 in FoodShare benefits,
an additional \$1.70 is used in the local economy.

Wisconsin Poverty by County

Percentage of Poverty



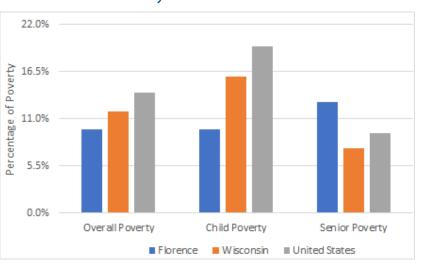
Florence County: 9.8%



Florence County Poverty

- Florence has a low level of poverty (9.8%), ranking it 22nd out of 72 counties.
- Florence has a low level of child poverty (9.8%), ranking it 13th out of 72 counties.
- Florence has a high level of senior poverty (13.0%), ranking it 71st out of 72 counties.

Child and Senior Poverty



Sources:

United States Census, 2013-2018 American Community Survey 5-Year Estimates United States Department of Agriculture: Food and Nutrition Service United States Department of Labor: Employment & Training Institution

Wisconsin Department of Administration Wisconsin Department of Health Services Wisconsin Department of Workforce Development