

FOODSHARE OVERVIEW

Iron County

Iron County SNAPshot

HungerTaskForce.org





FoodShare Recipients

678

People November 2019 11.9%

of the county

Average Monthly Benefit Amount per Person: 2018

\$91.91

\$107.03 in Wisconsin \$125.25 for U.S. SNAP**

Average Monthly Benefits
Distributed throughout
Iron County, 2018

\$65,901

What is FoodShare?

- ► FoodShare is the name of the Supplemental Nutritional Assistance Program (SNAP) in Wisconsin.
- This federally funded program enables hundreds of thousands of low-income adults, children, and seniors throughout the state with funds to purchase groceries.
- FoodShare is the state's leading anti-hunger program.

Who Uses FoodShare in Wisconsin?*





48%

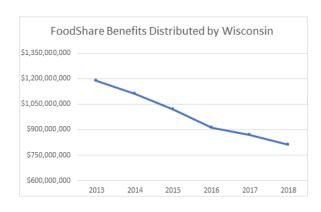


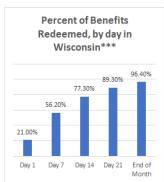
42% of recipients are children.

48% of families have at least one member who is elderly, blind or has disabilities.

40% of adult recipients are employed.

FoodShare Benefits Distributed and Redeemed in Wisconsin





- * From Wisconsin Department of Health Services. November 2019. FoodShare Program at a Glance.
- ** Based on the average benefit amount per person in Fiscal Year 2018.
- *** Cumulative percentages reported. Source: Department of Agriculture report, "Benefit Redemption Patterns in the Supplemental Nutrition Assistance Program". April 2011.



FOODSHARE OVERVIEW

Iron County

Median Individual Earnings

HungerTaskForce.org

\$27,694

64th out of 72 counties



Unemployment

5.6%

69.7% above

the U.S. rate of 3.3%

Latest data available from November 2019.

Economic Impact








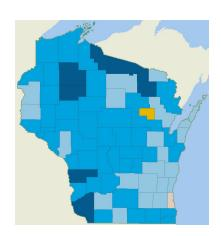
Economic Growth

For every \$1 in FoodShare benefits, an additional \$1.70 is used in the **local** economy.

Wisconsin Poverty by County

Percentage of Poverty

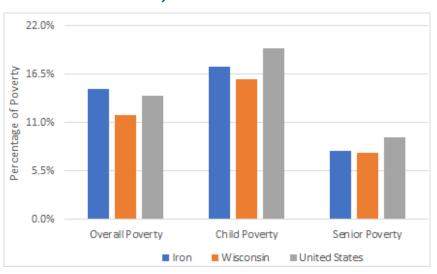




Iron County Poverty

- Iron has a high level of poverty (14.8%), ranking it 67th out of 72 counties.
- [™] Iron has a high level of child poverty (17.4%), ranking it 50th out of 72 counties.
- [™] Iron has a moderate level of senior poverty (7.8%), ranking it 37th out of 72 counties.

Child and Senior Poverty



Sources:

United States Census, 2013-2018 American Community Survey 5-Year Estimates United States Department of Agriculture: Food and Nutrition Service United States Department of Labor: Employment & Training Institution

Wisconsin Department of Administration Wisconsin Department of Health Services Wisconsin Department of Workforce Development