

FOODSHARE OVERVIEW

Outagamie County

Outagamie County SNAPshot





FoodShare Recipients

10,223

People (November 2019) 5.5%

of the county population

Average Monthly Benefit Amount per Person: 2018

\$93.64

\$107.03 in Wisconsin \$125.25 for U.S. SNAP**

Average Monthly Benefits
Distributed throughout
Outagamie County 2018

\$1,065,697

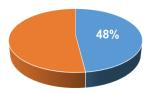
What is FoodShare?

- ► FoodShare is the name of the Supplemental Nutritional Assistance Program (SNAP) in Wisconsin.
- This federally funded program enables hundreds of thousands of low-income adults, children, and seniors throughout the state with funds to purchase groceries.
- FoodShare is the state's leading anti-hunger program.

Who Uses FoodShare in Wisconsin?*



42% of recipients are children.

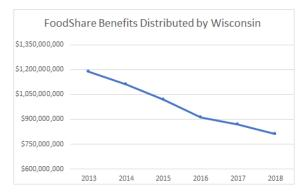


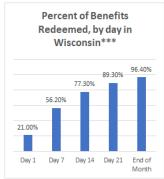
48% of families have at least one member who is elderly, blind or has disabilities.



40% of adult recipients are employed.

FoodShare Benefits Distributed and Redeemed in Wisconsin





^{*} From Wisconsin Department of Health Services. November 2019. FoodShare Program at a Glance.

^{**} Based on the average benefit amount per person in Fiscal Year 2018.

^{***} Cumulative percentages reported. Source: Department of Agriculture report, "Benefit Redemption Patterns in the Supplemental Nutrition Assistance Program". April 2011.



FOODSHARE OVERVIEW

Outagamie County

Median Individual Earnings

\$36,156

8th out of 72 counties



2.5% 24.2% below the U.S. rate of 3.3%

Latest data available from November 2019.

Economic Impact






Economic Growth

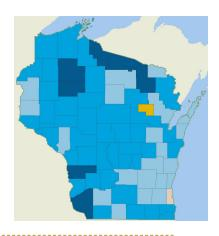
For every \$1 in FoodShare benefits, an additional \$1.70 is used in the local economy.

Wisconsin Poverty by County

Percentage of Poverty



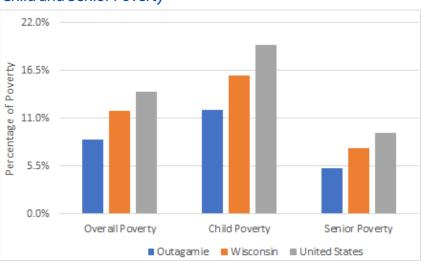
Outagamie County: 8.6%



Outagamie County Poverty

- Outagamie has a low level of poverty (8.6%), ranking it 13th out of 72 counties.
- Outagamie has a low level of child poverty (12.0%), ranking it 23rd out of 72 counties.
- Outagamie has a low level of senior poverty (5.3%), ranking it 6th out of 72 counties.

Child and Senior Poverty



Sources:

United States Census, 2013-2018 American Community Survey 5-Year Estimates United States Department of Agriculture: Food and Nutrition Service United States Department of Labor: Employment & Training Institution

Wisconsin Department of Administration Wisconsin Department of Health Services Wisconsin Department of Workforce Development