

FOODSHARE OVERVIEW

Vilas County

Vilas County SNAPshot





FoodShare Recipients

1,488

People (November 2019) 6.9%

of the county population

Average Monthly Benefit Amount per Person: 2018

\$93.87

\$107.03 in Wisconsin \$125.25 for U.S. SNAP**

Average Monthly Benefits Distributed throughout Vilas County, 2018

\$165,679

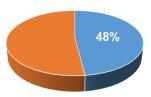
What is FoodShare?

- ► FoodShare is the name of the Supplemental Nutritional Assistance Program (SNAP) in Wisconsin.
- This federally funded program enables hundreds of thousands of low-income adults, children, and seniors throughout the state with funds to purchase groceries.
- FoodShare is the state's leading anti-hunger program.

Who Uses FoodShare in Wisconsin?*



42% of recipients are children.

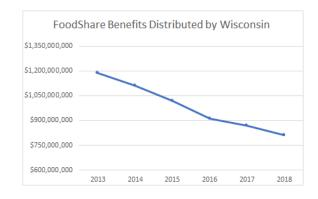


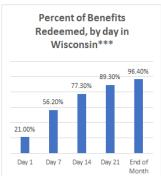
48% of families have at least one member who is elderly, blind or has disabilities.



40% of adult recipients are employed.

FoodShare Benefits Distributed and Redeemed in Wisconsin





^{*} From Wisconsin Department of Health Services. November 2019. FoodShare Program at a Glance.

^{**} Based on the average benefit amount per person in Fiscal Year 2018.

^{***} Cumulative percentages reported. Source: Department of Agriculture report, "Benefit Redemption Patterns in the Supplemental Nutrition Assistance Program". April 2011.



FOODSHARE OVERVIEW

Vilas County

Median Individual Earnings

HungerTaskForce.org

\$25,605

71st out of 72 counties



Unemployment

3.7%

12.1% above the U.S. rate of 3.3%

Latest data available from November 2019.

Economic Impact






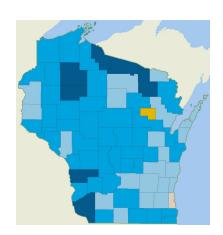
Economic Growth

For every **\$1** in FoodShare benefits, an additional **\$1.70** is used in the **local** economy.

Wisconsin Poverty by County

Percentage of Poverty

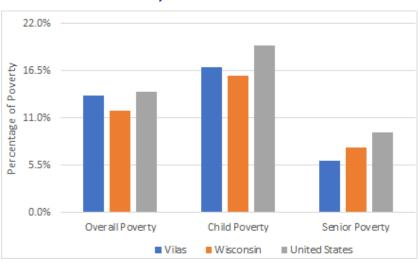




Vilas County Poverty

- ∀ilas has a high level of poverty (13.6%), ranking it 58th out of 72 counties.
- [™] Vilas has a moderate level of child poverty (16.9%), ranking it 48th out of 72 counties.
- [™] Vilas has a low level of senior poverty (6.0%), ranking it 12th out of 72 counties.

Child and Senior Poverty



Sources:

United States Census, 2013-2018 American Community Survey 5-Year Estimates United States Department of Agriculture: Food and Nutrition Service United States Department of Labor: Employment & Training Institution

Wisconsin Department of Administration Wisconsin Department of Health Services Wisconsin Department of Workforce Development