

FOODSHARE OVERVIEW

Washington County

Washington County SNAPshot





FoodShare Recipients

5,534

People (November 2019) 4.1%

of the county population

Average Monthly Benefit Amount per Person: 2018

\$97.62

\$107.03 in Wisconsin \$125.25 for U.S. SNAP**

Average Monthly Benefits Distributed throughout Washington County, 2018

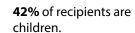
\$596,448

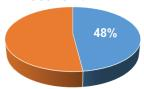
What is FoodShare?

- ► FoodShare is the name of the Supplemental Nutritional Assistance Program (SNAP) in Wisconsin.
- This federally funded program enables hundreds of thousands of low-income adults, children, and seniors throughout the state with funds to purchase groceries.
- → FoodShare is the state's leading anti-hunger program.

Who Uses FoodShare in Wisconsin?*





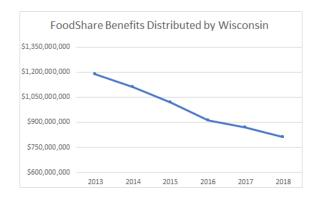


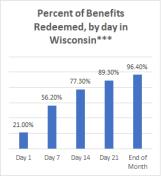
48% of families have at least one member who is elderly, blind or has disabilities.



40% of adult recipients are employed.

FoodShare Benefits Distributed and Redeemed in Wisconsin





^{*} From Wisconsin Department of Health Services. November 2019. FoodShare Program at a Glance.

^{**} Based on the average benefit amount per person in Fiscal Year 2018.

^{***} Cumulative percentages reported. Source: Department of Agriculture report, "Benefit Redemption Patterns in the Supplemental Nutrition Assistance Program". April 2011.



FOODSHARE OVERVIEW

Washington County

Median Individual Earnings

HungerTaskForce.org

\$41,384

4th out of 72 counties



Unemployment

2.5%

24.2% below the U.S. rate of 3.3%

Latest data available from November 2019.

Economic Impact







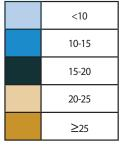


Economic Growth

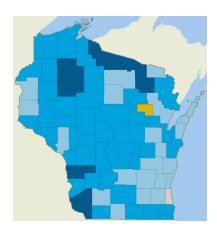
For every **\$1** in FoodShare benefits, an additional **\$1.70** is used in the **local** economy.

Wisconsin Poverty by County

Percentage of Poverty



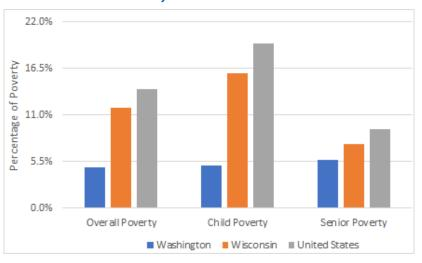
★ Washington County: 4.8%



Washington County Poverty

- Washington has a low level of poverty (4.8%), ranking it 2nd out of 72 counties.
- Washington has a low level of child poverty (5.1%), ranking it 2nd out of 72 counties.
- Washington has a low level of senior poverty (5.7%), ranking it 9th out of 72 counties.

Child and Senior Poverty



Sources:

United States Census, 2013-2017 American Community Survey 5-Year Estimates United States Department of Agriculture: Food and Nutrition Service United States Department of Labor: Employment & Training Institution

Wisconsin Department of Administration Wisconsin Department of Health Services Wisconsin Department of Workforce Development