

FOODSHARE OVERVIEW

Buffalo County

Buffalo County SNAPshot

HungerTaskForce.org





FoodShare Recipients

804

People (November 2019 6.1%

of the county population

Average Monthly Benefit Amount per Person: 2018

\$87.06

\$107.03 in Wisconsin \$125.25 for U.S. SNAP**

Average Monthly Benefits Distributed throughout Buffalo County, 2018

\$91,409

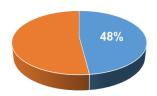
What is FoodShare?

- ► FoodShare is the name of the Supplemental Nutritional Assistance Program (SNAP) in Wisconsin.
- This federally funded program enables hundreds of thousands of low-income adults, children, and seniors throughout the state with funds to purchase groceries.
- FoodShare is the state's leading anti-hunger program.

Who Uses FoodShare in Wisconsin?*



42% of recipients are children.

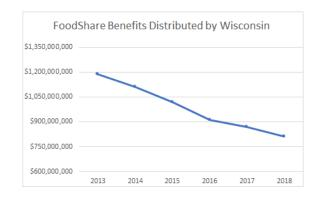


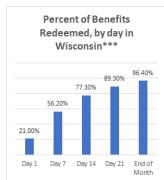
48% of families have at least one member who is elderly, blind or has disabilities.



40% of adult recipients are employed.

FoodShare Benefits Distributed and Redeemed in Wisconsin





- * From Wisconsin Department of Health Services. November 2019. FoodShare Program at a Glance.
- ** Based on the average benefit amount per person in Fiscal Year 2018.
- *** Cumulative percentages reported. Source: Department of Agriculture report, "Benefit Redemption Patterns in the Supplemental Nutrition Assistance Program". April 2011.



FOODSHARE OVERVIEW

Buffalo County

Median Individual Earnings

HungerTaskForce.org

\$33,851

22nd out of 72 counties



Unemployment

3.6%

9.1% above

the U.S. rate of 3.3% Latest data available from November

Economic Impact



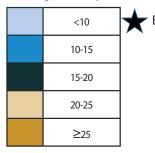


Economic Growth

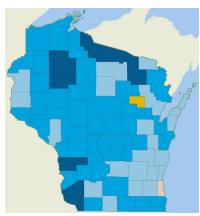
For every **\$1** in FoodShare benefits, an additional **\$1.70** is used in the **local** economy.

Wisconsin Poverty by County

Percentage of Poverty



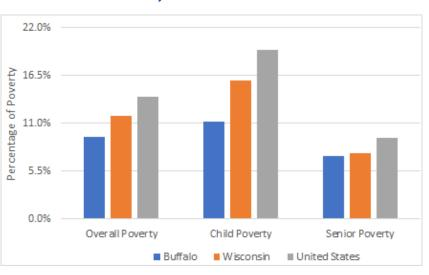
Buffalo County: 9.4%



Buffalo County Poverty

- Buffalo has a low level of poverty (9.1%), ranking it 19th out of 72 counties.
- Buffalo has a low level of child poverty (11.2%), ranking it 19th out of 72 counties.
- Buffalo has a low level of senior poverty (7.2%), ranking it 24th out of 72 counties.

Child and Senior Poverty



Sources:

United States Census, 2013-2018 American Community Survey 5-Year Estimates United States Department of Agriculture: Food and Nutrition Service United States Department of Labor: Employment & Training Institution

Wisconsin Department of Administration Wisconsin Department of Health Services Wisconsin Department of Workforce Development