HUNGER TASK FORCE

FREE & LOCAL

HungerTaskForce.org

Dane County SNAPshot

Dane

oodShare

WISCONSIN

8.3%

FoodShare Recipients

Average Monthly Benefit Amount per Person: 2019

\$108.95

\$105.76 in Wisconsin

\$129.96 for U.S. SNAP**

Average Monthly Benefits

Distributed throughout Dane

\$4,109,257

44,200

(April 2020)



Dane County

April 2020

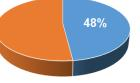


- ← FoodShare is the name of the Supplemental Nutritional Assistance Program (SNAP) in Wisconsin.
- → This federally funded program enables hundreds of thousands of low-income adults, children, and seniors throughout the state with funds to purchase groceries.
- → FoodShare is the state's leading anti-hunger program.

Who Uses FoodShare in Wisconsin?*



42% of recipients are children.

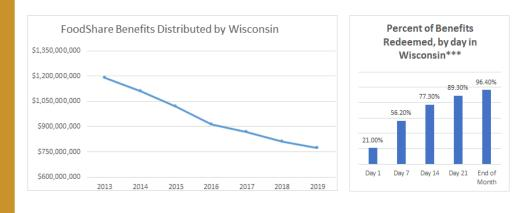


48% of families have at least one member who is elderly, blind or has disabilities.



40% of adult recipients are employed.

FoodShare Benefits Distributed and Redeemed in Wisconsin



* From Wisconsin Department of Health Services. April 2020. FoodShare Program at a Glance.

** Based on the average benefit amount per person in Fiscal Year 2019.

*** Cumulative percentages reported. Source: Department of Agriculture report, "Benefit Redemption Patterns in the Supplemental Nutrition Assistance Program". April 2011.

HUNGER TASK FORCE

FREE & LOCAL

Median Individual Earnings

HungerTaskForce.org

FOODSHARE OVERVIEW

Dane County



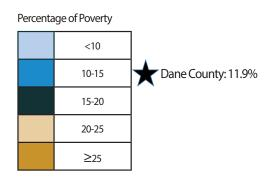
Unemployment

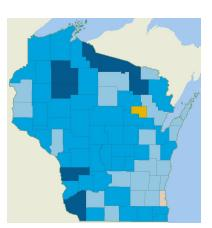
11.3% 21.5% below the U.S. rate of 14.4%

Latest data available from April 2020

Economic ImpactImpact Impact+Impact Impact+Impact Impact-Impact Impact-Impact Impact-Impact Impact-Impact Impact-Impact Impact-Impact Impact-Impact Impact-Impact Impact Impact-Impact Impact Impact-Impact Impact Im

Wisconsin Poverty by County

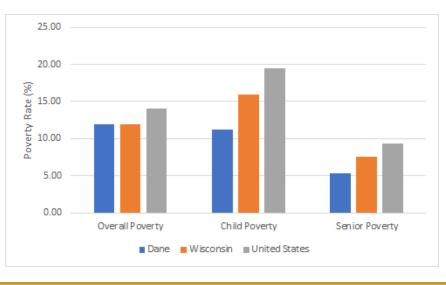




Dane County Poverty

- → Dane has a moderate level of poverty (11.9%), ranking it 41st out of 72 counties.
- \hookrightarrow Dane has a low level of child poverty (11.2%), ranking it 20th out of 72 counties.
- ∽ Dane has a low level of senior poverty (5.3%), ranking it 7th out of 72 counties.

Child and Senior Poverty



Sources:

United States Census, 2013-2018 American Community Survey 5-Year Estimates United States Department of Agriculture: Food and Nutrition Service United States Department of Labor: Employment & Training Institution Wisconsin Department of Administration Wisconsin Department of Health Services Wisconsin Department of Workforce Development

Contact Hunger Task Force at 414-777-0483 or visit HungerTaskForce.org for more information.