

FOODSHARE OVERVIEW

Oneida County

Oneida County SNAPshot

HungerTaskForce.org





FoodShare Recipients

3,597

People (April 2020) 10.2%

of the county population

Average Monthly Benefit Amount per Person: 2019

\$94.97

\$105.83 in Wisconsin \$129.96 for U.S. SNAP**

Average Monthly Benefits Distributed throughout Oneida County, 2019

\$308,853

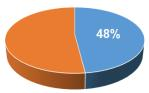
What is FoodShare?

- ► FoodShare is the name of the Supplemental Nutritional Assistance Program (SNAP) in Wisconsin.
- This federally funded program enables hundreds of thousands of low-income adults, children, and seniors throughout the state with funds to purchase groceries.
- FoodShare is the state's leading anti-hunger program.

Who Uses FoodShare in Wisconsin?*



42% of recipients are children.

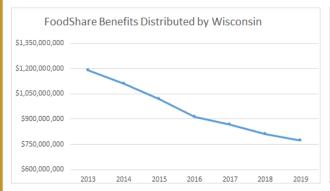


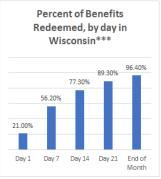
48% of families have at least one member who is elderly, blind or has disabilities.



40% of adult recipients are employed.

FoodShare Benefits Distributed and Redeemed in Wisconsin





- * From Wisconsin Department of Health Services. April 2020. FoodShare Program at a Glance.
- ** Based on the average benefit amount per person in Fiscal Year 2019.
- *** Cumulative percentages reported. Source: Department of Agriculture report, "Benefit Redemption Patterns in the Supplemental Nutrition Assistance Program". April 2011.



FOODSHARE OVERVIEW

Oneida County

Median Individual Earnings

HungerTaskForce.org

\$29,682

53rd out of 72 counties



Unemployment

20.1% 39.6% above the U.S. rate of 14.4%

Latest data available from April 2020.

Economic Impact



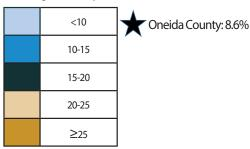


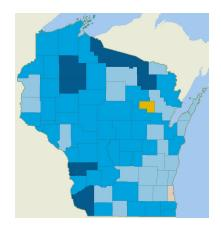
Economic Growth

For every **\$1** in FoodShare benefits, an additional **\$1.70** is used in the **local** economy.

Wisconsin Poverty by County

Percentage of Poverty

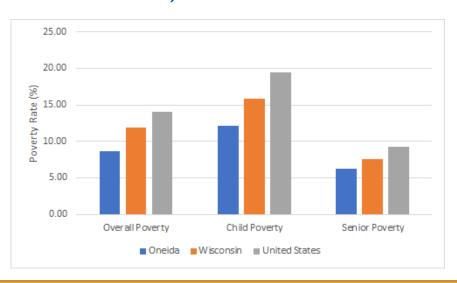




Oneida County Poverty

- Oneida has a low level of poverty (8.6%), ranking it 12th out of 72 counties.
- Oneida has a low level of child poverty (12.1%), ranking it 24th out of 72 counties.
- Oneida has a low level of senior poverty (6.3%), ranking it 14th out of 72 counties.

Child and Senior Poverty



Sources:

United States Census, 2013-2018 American Community Survey 5-Year Estimates United States Department of Agriculture: Food and Nutrition Service United States Department of Labor: Employment & Training Institution

Wisconsin Department of Administration Wisconsin Department of Health Services Wisconsin Department of Workforce Development