

# FOODSHARE OVERVIEW

## **Washington County**

Washington County SNAPshot



FoodShare WISCONSIN

**FoodShare Recipients** 

6,435

People (April 2020) 4.8%

of the county

Average Monthly Benefit Amount per Person: 2020

\$98.71

\$105.83 n Wisconsin \$129.96 for U.S. SNAP\*\*

Average Monthly Benefits Distributed throughout Washington County, 2020

\$554,176

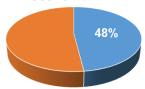
### What is FoodShare?

- ► FoodShare is the name of the Supplemental Nutritional Assistance Program (SNAP) in Wisconsin.
- This federally funded program enables hundreds of thousands of low-income adults, children, and seniors throughout the state with funds to purchase groceries.
- → FoodShare is the state's leading anti-hunger program.

## Who Uses FoodShare in Wisconsin?\*



**42%** of recipients are children.

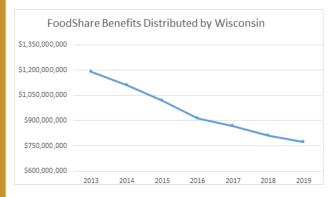


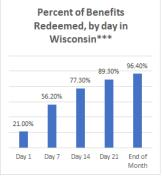
**48%** of families have at least one member who is elderly, blind or has disabilities.



**40%** of adult recipients are employed.

## FoodShare Benefits Distributed and Redeemed in Wisconsin





<sup>\*</sup> From Wisconsin Department of Health Services. April 2020. FoodShare Program at a Glance.

<sup>\*\*</sup> Based on the average benefit amount per person in Fiscal Year 2019.

<sup>\*\*\*</sup> Cumulative percentages reported. Source: Department of Agriculture report, "Benefit Redemption Patterns in the Supplemental Nutrition Assistance Program". April 2011.



# FOODSHARE OVERVIEW

**Washington County** 

Median Individual Earnings

\$41,384



13.5%

-6.3% below

the U.S. rate of 14.4%

## **Economic Impact**





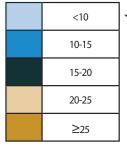




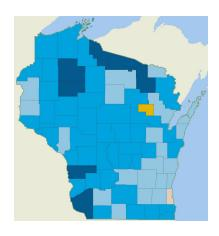
For every \$1 in FoodShare benefits an additional \$1.70 is used in the local economy.

## Wisconsin Poverty by County

Percentage of Poverty



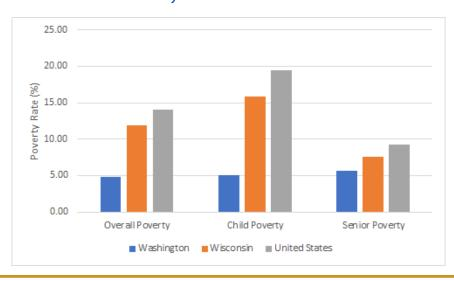
\* Washington County: 4.8%



## **Washington County Poverty**

- $\checkmark$  Washington has a low level of poverty (4.8%), ranking it 2nd out of 72 counties.
- Washington has a low level of child poverty (5.1%), ranking it 2nd out of 72 counties.
- Washington has a low level of senior poverty (5.7%), ranking it 9th out of 72 counties.

## **Child and Senior Poverty**



#### Sources:

United States Census, 2013-2017 American Community Survey 5-Year Estimates United States Department of Agriculture: Food and Nutrition Service United States Department of Labor: Employment & Training Institution

Wisconsin Department of Administration Wisconsin Department of Health Services Wisconsin Department of Workforce Development